USED ON
–

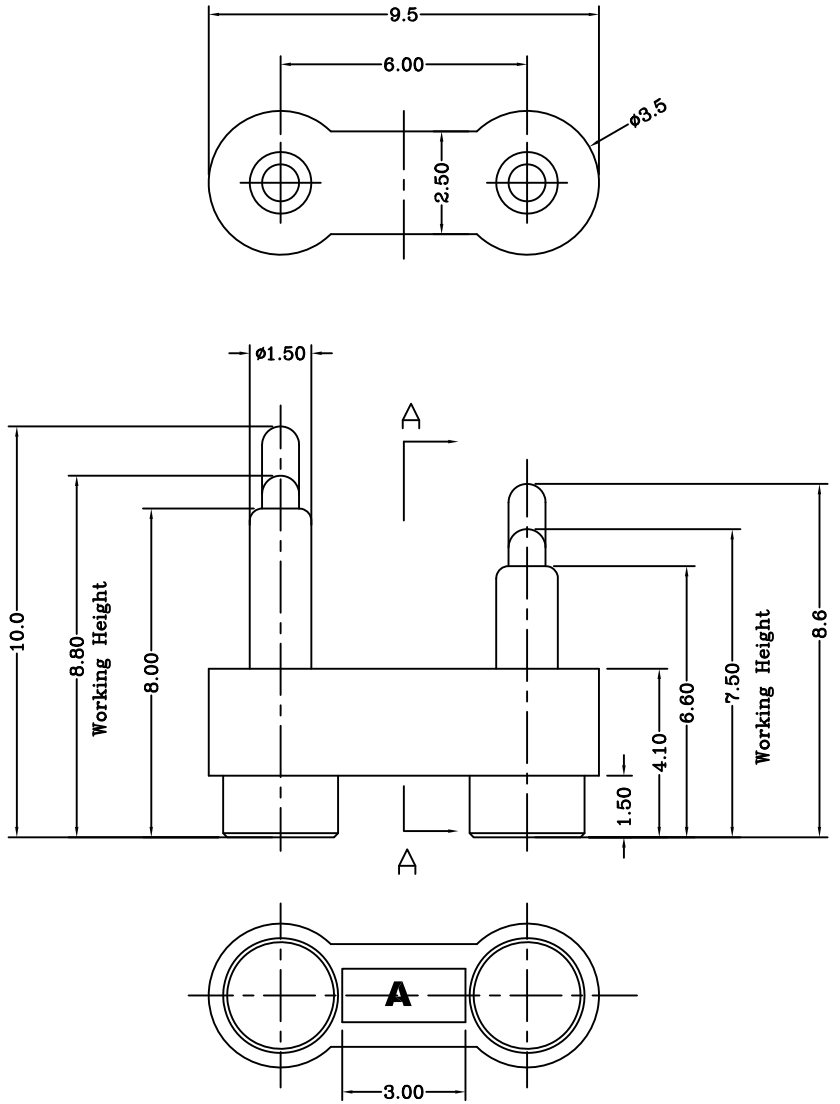

Notes:
1 Material, Housing: PA 4.6 (30% Glass Filled)
Color Black.
Contact: Brass
2 Mechanical demands:
Plating Plunger: 0.5Um Au over 2.5um Ni
Plating Body: 0.125Um Au over 1.4um Ni.

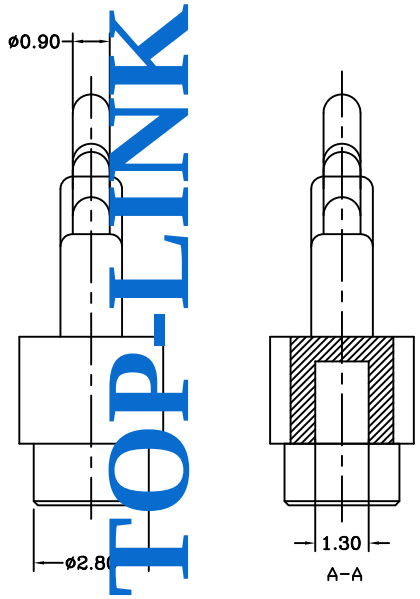

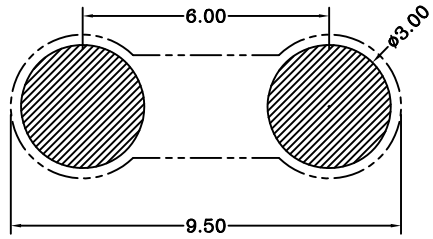

Recommended PCB Layout

TOP-LINK

DWG NO. C-100035

THIS INFORMATION IS CONFIDENTIAL AND IS DISCLOSED TO YOU ON CONDITION THAT NO FURTHER DISCLOSURE IS MADE BY YOU TO OTHER THAN TOP-LINK PERSONNEL WITHOUT WRITTEN AUTHORIZATION FROM TOP-LINK LTD.

LOC –			
DIST –			
LTR	REVISION RECORD	APVD	DATE
	update remark		2007/09/07

DIMENSIONS IN MM
TOLERANCES UNLESS OTHER SPECIFIED
0 = ±-
0.0 = ±0.15
0.00 = ±0.10
0.000 = ±
ANGLE: ±1°
SURF TEXTURE: 3.2
REMOVE BURRS. BREAK SHARP EDGES R0.05 MAX
DO NOT SCALE PRINT

MATL 1	HT TR —	FIN —	
DWN Benny	APVD Lansing	top-Link Electronics	Top-Link Electronics Ltd.
CHK Andy	REL		
NAME BATTERY POGO CONNECTOR 2 POSITIONS (PGC-1.5-8.6/9.7-R-2P-6.0PH)			
SCALE 1:1	A4	DWG NO. C-100035	SHEET 1 OF 1 / REV C

100035-2
PART NUMBER